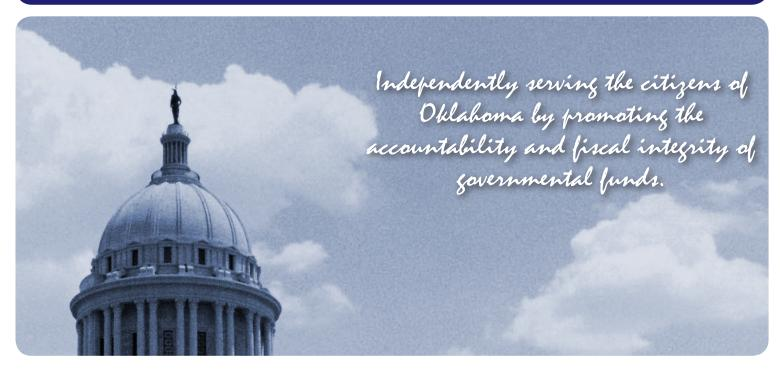
STATISTICAL AUDIT

OKLAHOMA HORSE RACING COMMISSION STATISTICAL REPORT OF GAMING OPERATIONS WILL ROGERS DOWNS AND REMINGTON PARK

February 2013





Oklahoma State Auditor & Inspector Gary A. Jones, CPA, CFE OKLAHOMA HORSE RACING COMMISSION STATISTICAL REPORT OF GAMING OPERATIONS WILL ROGERS DOWNS AND REMINGTON PARK FEBRUARY 2013

This publication, issued by the Oklahoma State Auditor and Inspector's Office as authorized by 74 O.S. § 212, has not been printed, but is available on the agency's website (www.sai.ok.gov) and in the Oklahoma Department of Libraries Publications Clearinghouse Digital Collection, pursuant to 74 O.S. § 3105.B.

Oklahoma State Auditor & Inspector

2300 N. Lincoln Blvd. • State Capitol, Room 100 • Oklahoma City, OK 73105 • Phone: 405.521.3495 • Fax: 405.521.3426

March 14, 2013

TO THE MEMBERS OF THE OKLAHOMA HORSE RACING COMMISSION

Transmitted herewith is the Statistical Report of Gaming Operations for Will Rogers Downs and Remington Park for the month of February 2013. The report is the result of our monitoring and data accumulation in accordance with the State Auditor and Inspector's contract with the Oklahoma Horse Racing Commission.

The goal of the State Auditor and Inspector is to promote accountability and fiscal integrity in state and local government. Maintaining our independence as we provide this service to the taxpayers of Oklahoma is of utmost importance.

We wish to take this opportunity to express our appreciation for the assistance and cooperation extended to our Office during our engagement.

Sincerely,

GARY A. JONES, CPA, CFE

Song after

OKLAHOMA STATE AUDITOR & INSPECTOR

OKLAHOMA HORSE RACING COMMISSION STATISTICAL REPORT OF GAMING OPERATIONS WILL ROGERS DOWNS AND REMINGTON PARK FOR THE MONTH OF FEBRUARY 2013

TABLE OF CONTENTS

	<u>Page</u>
STATE AUDITOR AND INSPECTOR LETTER	4
STATISTICAL REPORT OF GAMING OPERATIONS	5

Oklahoma State Auditor & Inspector

2300 N. Lincoln Blvd. • State Capitol, Room 100 • Oklahoma City, OK 73105 • Phone: 405.521.3495 • Fax: 405.521.3426

TO THE MEMBERS OF THE OKLAHOMA HORSE RACING COMMISSION

We compiled the information presented in this report from the statistical data obtained from the gaming vendors and licensees located at Will Rogers Downs and Remington Park for the month of February 2013.

We were not engaged to perform an audit in accordance with generally accepted auditing standards, the objective of which would be the expression of an opinion on specified elements or accounts. Accordingly, we do not express such an opinion. This report relates only to the procedures specified above and does not extend to any financial statements of the racetracks or racinos taken as a whole.

In planning and performing these procedures, we considered the internal control structure of the gaming departments; however, our procedures were substantially less in scope than the procedures we would have applied if we had been engaged to express an opinion on the internal controls. Accordingly, we do not express an opinion on their internal control structure.

Sincerely,

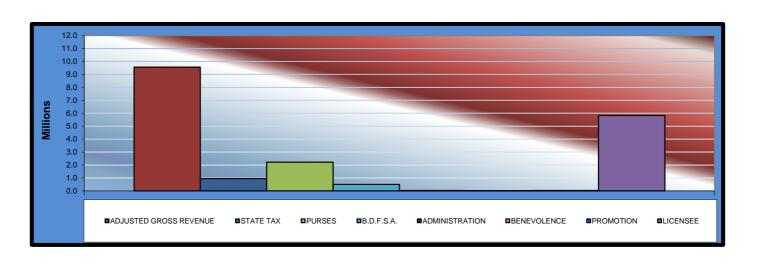
GARY A. JONES, CPA, CFE

OKLAHOMA STATE AUDITOR & INSPECTOR

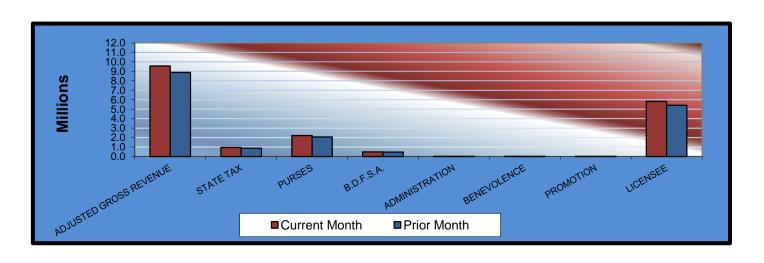
March 14, 2013

Sony aft

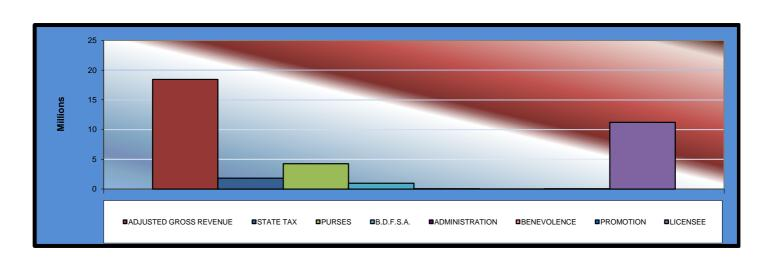
	<u>TOTAL</u>	WILL ROGERS DOWNS	REMINGTON PARK
Gaming Days This Month	56	28	28
Opening Date		12/09/05	11/21/05
Adjusted Gross Revenue	\$9,558,833.1 <u>6</u>	\$1,706,502.7 <u>0</u>	\$7,852,330.46
•			
State Tax			
Higher Education Trust Fund	114,706.00	20,478.03	94,227.97
Education Reform	841,177.32	150,172.24	691,005.08
Purse Fund			
<u>Purses</u>			
Thoroughbred	1,121,972.57	185,582.16	936,390.41
Quarterhorse	970,252.45	169,903.67	800,348.78
Paint & Appaloosa	123,117.87	18,878.18	104,239.69
Breeding Development Fund			
Special Account			
Thoroughbred	234,410.77	22,397.85	212,012.92
Quarterhorse	250,492.55	17,278.34	233,214.21
Paint & Appaloosa	12,520.47	1,919.82	10,600.65
<u>Administration</u>			
Thoroughbred	13,911.63	2,133.13	11,778.50
Quarterhorse	12,520.47	1,919.82	10,600.65
Paint & Appaloosa	1,391.16	213.31	1,177.85
<u>Benevolence</u>			
Thoroughbred	6,955.81	1,066.56	5,889.25
Quarterhorse	6,260.23	959.91	5,300.32
Paint & Appaloosa	695.58	106.66	588.92
<u>Promotions</u>			
Thoroughbred	13,911.63	2,133.13	11,778.50
Quarterhorse	12,520.47	1,919.82	10,600.65
Paint & Appaloosa	1,391.16	213.31	1,177.85
Licensee	\$5,820,625.02	\$1,109,226.76	\$4,711,398.26



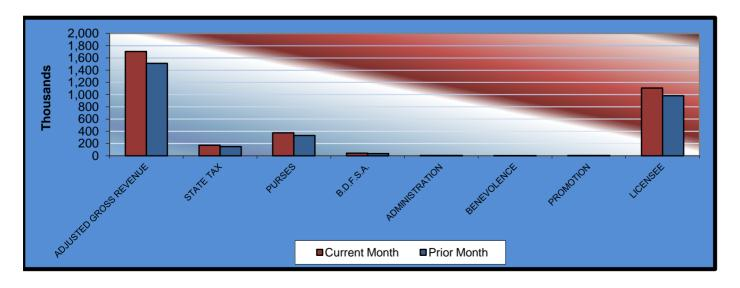
Gaming Days Opening Date	TOTAL 56	PRIOR MONTH 62	% CHANGE -9.68%	PRIOR <u>YEAR</u> 58	% <u>CHANGE</u> -3.45%
Adjusted Gross Revenue	\$9,558,833.16	\$8,876,776.93	7.68%	\$9,580,526.52	-0.23%
State Tax					
Higher Education Trust Fund	114,706.00	106,521.32	7.68%	114,966.32	-0.23%
Education Reform	841,177.32	781,156.37	7.68%	843,086.33	-0.23%
Purse Fund					
Purses					
Thoroughbred	1,121,972.57	1,042,682.38	7.60%	1,157,639.18	-3.08%
Quarterhorse	970,252.45	901,194.00	7.66%	992,929.13	-2.28%
Paint & Appaloosa	123,117.87	114,494.49	7.53%	123,058.72	0.05%
Breeding Development Fund	,			•	
Special Account					
Thoroughbred	234,410.77	218,697.58	7.18%	198,092.49	18.33%
Quarterhorse	250,492.55	234,047.96	7.03%	227,229.38	10.24%
Paint & Appaloosa	12,520.47	11,643.51	7.53%	12,514.44	0.05%
<u>Administration</u>					
Thoroughbred	13,911.63	12,937.23	7.53%	13,904.94	0.05%
Quarterhorse	12,520.47	11,643.51	7.53%	12,514.44	0.05%
Paint & Appaloosa	1,391.16	1,293.72	7.53%	1,390.51	0.05%
<u>Benevolence</u>					
Thoroughbred	6,955.81	6,468.62	7.53%	6,952.47	0.05%
Quarterhorse	6,260.23	5,821.75	7.53%	6,257.22	0.05%
Paint & Appaloosa	695.58	646.86	7.53%	695.24	0.05%
<u>Promotions</u>					
Thoroughbred	13,911.63	12,937.23	7.53%	13,904.94	0.05%
Quarterhorse	12,520.47	11,643.51	7.53%	12,514.44	0.05%
Paint & Appaloosa	1,391.16	1,293.72	7.53%	1,390.51	0.05%
Licensee	\$5,820,625.02	\$5,401,653.17	7.76%	\$5,841,485.82	-0.36%



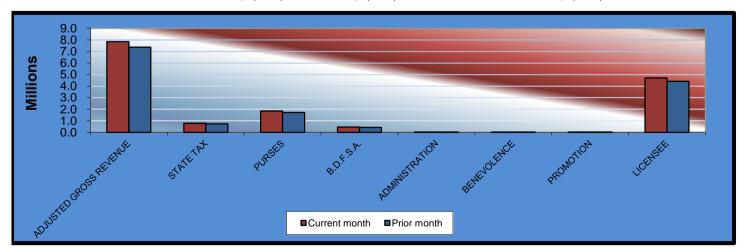
	<u>TOTAL</u>	WILL ROGERS DOWNS	REMINGTON PARK
Gaming Days This Year	118		
Opening Date		12/09/05	11/21/05
Adicated Onesa Decision	#40.405.040.00	# 0.040.040.00	*45.047.007.00
Adjusted Gross Revenue	<u>\$18,435,610.09</u>	<u>\$3,218,243.09</u>	<u>\$15,217,367.00</u>
State Tax			
Higher Education Trust Fund	221,227.32	38,618.91	182,608.41
Education Reform	1,622,333.69	283,205.39	1,339,128.30
Purse Fund			
<u>Purses</u> Thoroughbred	2,164,654.95	349,983.93	1,814,671.02
Quarterhorse	1,871,446.45	320,416.32	1,551,030.13
Paint & Appaloosa	237,612.36	35,601.81	202,010.55
Breeding Development Fund	237,012.30	33,001.01	202,010.33
Special Account			
Thoroughbred	453,108.35	42,239.44	410,868.91
Quarterhorse	484,540.51	32,584.71	451,955.80
Paint & Appaloosa	24,163.98	3,620.53	20,543.45
Administration	21,100.00	0,020.00	20,010.10
Thoroughbred	26,848.86	4,022.81	22,826.05
Quarterhorse	24,163.98	3,620.53	20,543.45
Paint & Appaloosa	2,684.88	402.28	2,282.60
Benevolence	,		,
Thoroughbred	13,424.43	2,011.40	11,413.03
Quarterhorse	12,081.98	1,810.26	10,271.72
Paint & Appaloosa	1,342.44	201.14	1,141.30
<u>Promotions</u>			
Thoroughbred	26,848.86	4,022.81	22,826.05
Quarterhorse	24,163.98	3,620.53	20,543.45
Paint & Appaloosa	2,684.88	402.28	2,282.60
Licensee	\$11,222,278.19	\$2,091,858.01	\$9,130,420.18

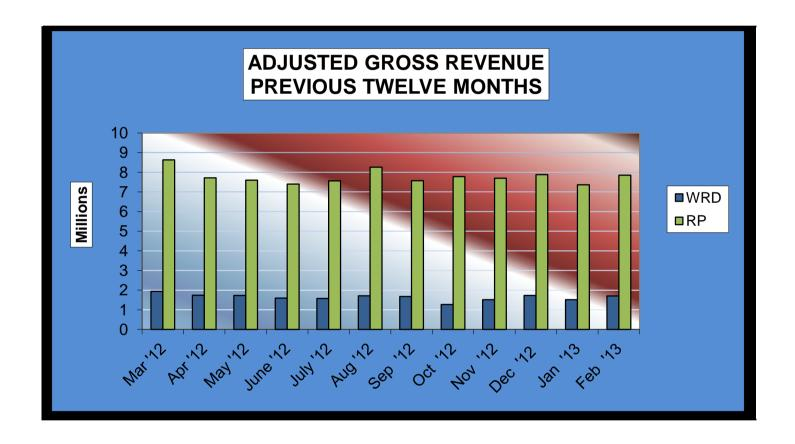


Will Rogers Downs	CURRENT MONTH	PRIOR MONTH	% CHANGE	February 2012	% CHANGE
Gaming Days Opening Date	28 12/09/05	31 12/09/05	-9.68%	29	-3.45%
Adjusted Gross Revenue	\$1,706,502.70	\$1,511,740.39	12.88%	\$1,863,398.17	-8.42%
State Tax					
Higher Education Trust Fund	20,478.03	18,140.88	12.88%	22,360.78	-8.42%
Education Reform	150,172.24	133,033.15	12.88%	163,979.04	-8.42%
Purse Fund					
<u>Purses</u>					
Thoroughbred	185,582.16	164,401.77	12.88%	202,644.55	-8.42%
Quarterhorse	169,903.67	150,512.65	12.88%	185,524.58	-8.42%
Paint & Appaloosa	18,878.18	16,723.63	12.88%	20,613.84	-8.42%
Breeding Development Fund					
Special Account					
Thoroughbred	22,397.85	19,841.59	12.88%	24,457.10	-8.42%
Quarterhorse	17,278.34	15,306.37	12.88%	18,866.91	-8.42%
Paint & Appaloosa	1,919.82	1,700.71	12.88%	2,096.32	-8.42%
<u>Administration</u>					
Thoroughbred	2,133.13	1,889.68	12.88%	2,329.25	-8.42%
Quarterhorse	1,919.82	1,700.71	12.88%	2,096.32	-8.42%
Paint & Appaloosa	213.31	188.97	12.88%	232.93	-8.42%
<u>Benevolence</u>					
Thoroughbred	1,066.56	944.84	12.88%	1,164.62	-8.42%
Quarterhorse	959.91	850.35	12.88%	1,048.16	-8.42%
Paint & Appaloosa	106.66	94.48	12.89%	116.46	-8.41%
<u>Promotions</u>					
Thoroughbred	2,133.13	1,889.68	12.88%	2,329.25	-8.42%
Quarterhorse	1,919.82	1,700.71	12.88%	2,096.32	-8.42%
Paint & Appaloosa	213.31	188.97	12.88%	232.93	-8.42%
Licensee	\$1,109,226.76	\$982,631.25	12.88%	\$1,211,208.81	-8.42%



Remington Park	CURRENT MONTH	PRIOR MONTH	% CHANGE	February <u>2012</u>	% <u>CHANGE</u>
Gaming Days	28	31	-9.68%	<u>====</u> 29	-3.45%
Opening Date	11/21/05				
Adjusted Gross Revenue	\$7,852,330.46	\$7,365,036.54	6.62%	\$7,717,128.35	1.75%
State Tax					
Higher Education Trust Fund	94,227.97	88,380.44	6.62%	92,605.54	1.75%
Education Reform	691,005.08	648,123.22	6.62%	679,107.29	1.75%
Education Reform	091,005.08	040,123.22	0.02 /0	079,107.29	1.75/0
Purse Fund					
<u>Purses</u>					
Thoroughbred	936,390.41	878,280.61	6.62%	954,994.63	-1.95%
Quarterhorse	800,348.78	750,681.35	6.62%	807,404.55	-0.87%
Paint & Appaloosa	104,239.69	97,770.86	6.62%	102,444.88	1.75%
Breeding Development Fund					
Special Account					
Thoroughbred	212,012.92	198,855.99	6.62%	173,635.39	22.10%
Quarterhorse	233,214.21	218,741.59	6.62%	208,362.47	11.93%
Paint & Appaloosa	10,600.65	9,942.80	6.62%	10,418.12	1.75%
<u>Administration</u>					
Thoroughbred	11,778.50	11,047.55	6.62%	11,575.69	1.75%
Quarterhorse	10,600.65	9,942.80	6.62%	10,418.12	1.75%
Paint & Appaloosa	1,177.85	1,104.75	6.62%	1,157.58	1.75%
<u>Benevolence</u>					
Thoroughbred	5,889.25	5,523.78	6.62%	5,787.85	1.75%
Quarterhorse	5,300.32	4,971.40	6.62%	5,209.06	1.75%
Paint & Appaloosa	588.92	552.38	6.62%	578.78	1.75%
<u>Promotions</u>					
Thoroughbred	11,778.50	11,047.55	6.62%	11,575.69	1.75%
Quarterhorse	10,600.65	9,942.80	6.62%	10,418.12	1.75%
Paint & Appaloosa	1,177.85	1,104.75	6.62%	1,157.58	1.75%
Licensee	\$4,711,398.26	\$4,419,021.92	6.62%	\$4,630,277.01	1.75%







OFFICE OF THE STATE AUDITOR AND INSPECTOR 2300 N. LINCOLN BOULEVARD, ROOM 100 OKLAHOMA CITY, OK 73105-4896

WWW.SAI.OK.GOV